

<u>Class –II</u> <u>ENGLISH</u>

Specimen Copy

Year- 2020-21

sr.no	month	Topics
1	July	Unit-3 Poem- A Smile
2	July	Reading skills:- Story writing "The cows and the tiger"
3	July	Unit-3 Prose- The Wind and the Sun
4	July	Picture reading – At Farm
5	July	Reading skills :- Story writing "The Dog at the Well"
6	July	Unit – 4 Prose – Storm in the garden Unit – 4 Poem- Rain

***Reading skills :- Story writing**

" The cows and the tiger "

Four cows lived in a forest near a meadow. They were good friends and did everything together. They grazed together and stayed together, because of which tiger was not able to kill them for food. But one day, the friends fought and each cow went to graze in a different direction. A tiger saw this and decided that it was the perfect opportunity to kill the cows. The tiger hide in the bushes and surprised the cows and killed them all, one by one.



Moral :- Unity is strength.

Unit – 3

Poem – A Smile

*New Vocabulary

- 1. Smile
- 2. Never
- 3. Secret
- 4. Hiding
- 5. Quite
- 6. Funny
- 7. Wrinkles
- 8. Find
- 9. Face
- 10.Wonderful

*Rhyming words

- 1. smile file , mile
- 2. funny sunny , bunny
- 3. find mind, bind
- 4. face place, space
- 5. thing sing, ring
- 6. never ever , clever
- 7. see bee, fee

*Complete the following lines of the poem.

- 1. A ______ is quite a funny thing, it ______ up your face.
- 2. But far more ______ it is to see what ______ can do.
- 3. You ______ at one, He ______ at you,

And so one _____ makes two.

A SMILE

A smile is quite a funny thing, It wrinkles up your face.

And when it's gone you'll never find Its secret hiding place.

But far more wonderful it is To see what smiles can do.

You smile at one, He smiles at you, And so one smile makes two. [H.w] Activity :- Stick a photo of your's with a beautiful smile.



Prose – The Wind and the Sun

*New Vocabulary

- 1. Road
- 2. Wind
- 3. Cheeks
- 4. Blowing
- 5. Turn
- 6. Coat
- 7. Shine
- 8. Quickly
- 9. Round
- 10. Hotter
- 11. Sun
- 12. Puffing

*Word meanings

- 1. Blowing Moving of air
- 2. Tightly Closely
- 3. Stronger More powerful
- 4. Sad Unhappy
- 5. Brave Bold
- 6. Always Forever
- 7. Quickly Very fast

*Answer the following question.

Q1. Who won in the end?

A1. The sun won in the end.

- Q2. Where did the wind see the man?
- A2 The wind saw the man on the road.





Q3. Who was stronger?

A3. The sun was stronger.

Q4. Write the rhyming words of " cold ".

A4. fold , sold , gold , hold .


[H.w.]

Activity:- Write the antonyms for the following words

ntony Words that have opposite meaning asleepawake bad--good close—open false—true happy-sad left—right more—less over—under SOUL -51 weet

***Writing skills :- Picture reading.**

- 1. It is a picture of a beautiful farm.
- 2. There are four hens.
- 3. A boy is holding a bucket.
- 4. The cock is standing on a fence.



Unit – 4

Poem – Rain

*New Vocabulary

- 1. Rain
- 2. Around
- 3. Umbrella
- 4. Ship
- 5. Field
- 6. Sea
- 7. Fall
- 8. Tree
- 9. People
- 10. Water

*Rhyming words

- 1. tree free , three
- 2. fall call , mall
- 3. around sound, pound
- 4. ship dip , bip
- 5. rain train , pain
- 6. and sand, hand

*Complete the missing words of the poem.

The rain is _____ all around,

- It falls on _____ and tree;
- It rains on the _____ here

And on the _____ at sea.

RAIN

The rain is raining all around, It falls on field and tree; It rains on the umbrellas here And on the ships at sea.



[H.w]

Activity:- Draw a picture describing a rainy day.



*Reading skills :-

Story writing:- The Dog at the Well

A dog and her pups lived on a farm, where there was a well. The mother dog told the pups, do not go near the well or play around it. One of the pups wondered why they shouldn't go to the well and decided to explore it. He went to the well. Climbed up the wall and peeked inside. In there, he saw his reflection and thought it was another dog. The pup saw that the other dog in the well (his reflection) was doing whatever he was doing, and got angry for imitating him. He decided to fight with the dog and jumped into the well, only to find no dog there. He barked and barked and swam until the farmer came and rescued him. The pup had learned his lesson.



Moral:-Always listen to what the elders say. Question them, but do not defy

Prose – Storm in the Garden

*New Vocabulary

- 1. Storm
- 2. Snail
- 3. Visiting
- 4. Climbed
- 5. Suddenly
- 6. Grew
- 7. Stone
- 8. Flew
- 9. Dark
- 10. Garden
- 11. Friends
- 12. Lightning

*Word meanings

- 1. Hurry Quickly
- 2. Visiting Going to meet
- 3. Dark With no light
- 4. Stone A piece of rock
- 5. Storm Strong winds
- 6. Afraid Scared
- 7. End Finish
- 8. Gather Collect





*Make sentences

1. Stone :- The child picked up a small stone.

2. Garden :- Children likes to play in the garden.

3. Dark :- Cats can see in the dark.

4. Storm :- The storm stopped the train.

*Answer the following questions.

Q1. Who was Sunu-sunu?

A1. Sunu-sunu was a snail.

Q2. Where was Sunu-sunu going?

A2. Sunu-sunu was going to meet his friends.

Q3. Who were Sunu-sunu's friends?

A3. The ants were his friends.

[h.w]

*Activity:- Write homophones of the following words.

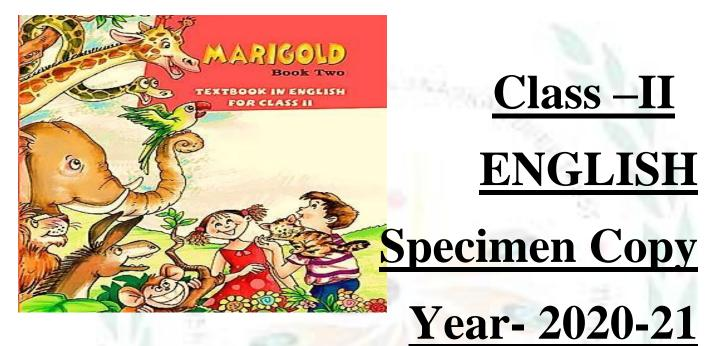
- 1. see sea
- 2. dear deer
- 3. buy by
- 4. blew blue
- 5. hear here
- 6. right write
- 7. weak week





भु•ना International School

Shree Swaminarayan Gurukul, Zundal



sr.no	month	Topics
1	August	Writing skills :-Essay writing:- "Indian Prime Minister "
2	August	Unit-5 Poem- Zoo Manners
3	August	Unit-5 Prose- Funny Bunny

Writing skills :-

Essay writing:- "Indian Prime Minister"

- 1. Mr. Narendra Modi was sworn in as the Prime Minister of India.
- 2. He was born on 17th September 1950.
- 3. Birthplace of Narendra Modi is Vadnagar, Mehsana district.
- 4. His father's name was Mool Chand Modi and his Mother 's name is Hiraben.
- 5. On the day of 26th May 2014, he swore the oath as a Prime minister.
- 6. He is the 15th Prime minister of India.
- 7. He is a man of vision, he has a dream of digital India.

*Paste a picture of Mr. Narendra Modi.



Poem – Zoo Manners

*New Vocabulary

- 1. Zoo
- 2. Manners
- 3. Careful
- 4. Animals
- 5. Visit
- 6. Proud
 7. Hump
- 8. Wise
- 9. Noble
- 10.Remarks
- **11.Penguins**
- **12.Welcome**

*Rhyming words

- 1. say may, bay
- 2. fun sun , bun
- 3. lake make, take
- 4. well sell, tell
- 5. bump hump, pump
- 6. can man, fan
- 7. me we , be

*Answer the following questions.

Q1. Who is the poet of the poem "Zoo

manners"?

A1. Eileen Mathias.

ZOO MANNERS

Be careful what You say or do When you visit the animals At the Zoo.

Don't make fun Of the Camel's hump – He's very proud Of his noble bump.



Don't laugh too much At the Chimpanzee – He thinks he's as wise As you or me.

And the Penguins Strutting around the lake Can understand Remarks you make.

Treat them as well As they do you, And you'll always be welcome At the Zoo.



Q2. What do penguins do around the lake?

A2. Penguins are strutting around the lake.


Q3. Which animal is proud of his hump


A3. Camel is proud of his hump.

[h.w]

Activity:- Name the animals and birds you saw when you visited the zoo.

- 1. Lion
- 2. Monkey
- 3. Tiger
- 4. Bear
- 5. Elephant
- 6. Parrot
- 7. Duck
- 8. Ostrich
- 9. Hippopotamus





Prose :- Funny Bunny

*New Vocabulary

- 1. Funny
- 2. Bunny
- 3. Cocky
- 4. Goosey
- 5. Ducky
- 6. Henny
- 7. Penny
- 8. Going
- 9. King
- **10.Follow**

*Word meanings

- 1. Soon In a short time
- 2. Follow Come behind
- 3. Way In between
- 4. Fall Come down
- 5. Smart Intelligent
- 6. Quick Fast
- 7. Scared Frightened

*Make sentences

- 1. Soon It may rain soon.
- 2. Fall The sky is going to fall.
- **3.** Going I am going to tell the king.
- 4. Sky The colour of the sky is blue.

*Who said these in the story.

1. "The sky is going to fall."

A. Funny Bunny.

2. " The king lives here."

A. Woxy Foxy.

3. "I must tell the king."

A. Funny Bunny.

4. "Follow me."

A. Woxy Foxy.

5. " I will come too."

A. Henny penny , luck ducky, cocky locky , poosey goosey.



[h.w.]

*Activity :- Write the name of animal homes.

Dog - kennel

Rabbit – burrow

Horse – stable

Pig-sty

Cow – shed

Lion – den

