


Class-l

Environmental Science (EVS)

Syllabus – July 2020-2021



CH – 5 Be Safe, Be Good

Summary –

Traffic Light Says-

When I turn red the traffic.

When I turn yellow it.

When I turn green it.

- Follow safety rules on Road -
- Always walk on the footpath.



- Before you cross a road, look right, then left, and then right again.
- Cross a road only at the zebra crossing.
- Do not play on the road.
- Do not get in or off a moving bus.
- Do not lean out of a bus.



Stand in a line in school. Stand in a line for bus.

- Do not push others. Wait for your turn.
- Always wish your teachers.
- Safety at home –

- Do not jump on the bed.
- Do not play with fire.
- Do not touch blades and knives.
- Some more good habitsKeep your bag and books and toys in their correct places.
 - Throw bits of paper in the dustbin.
- Do not write or draw pictures on walls.
- Say thank you when you get something.
- Say please if you want something.
- Say sorry if you hurt someone.







New Words-

- 1. Traffic light
- 2. Stop
- 3. Wait
- 4. Safety
- 5. Rules
- 6. Footpath
- 7. Zebra crossing
- 8. Moving
 9. Lean
- 10. Blades
- 11. Knives
- 12. Hurt
- 13. Habits
- 14. Elders
- 15. Parent

888888888

Write true or false -

1. We should always walk on the footpath.	(True)
2. We should get in or off a moving bus.	(False)
3. We should not play on the road.	(True)
4. Throw bits of paper in the dustbin.	(True)

888888888

٥

O

0

in instanta in the instanta ins



(False)

*****Answer the following questions.

Q.1 How do we cross the road?

Ans. Zebra crossing.

Q.2 What does the traffic lights say to us?

Ans. Red - 'Stop'

Green - 'Go'

Yellow - 'Wait'

Q.3 What should we say when we get something from others?

Ans. Thank you.

* Activity:Draw the picture of traffic light and colour it.










Class-l Environmental Science (EVS) Syllabus – August Year-2020-21 **CH – 8 WE NEED A HOUSE**

CH – 9 MY NEIGHBOURHOOD



New Words

- 1. House
- 2. Cold
- 3. Heat
- 4. Rain
- 5. Wind
- 6. Wild animals
- 7. Thieves
- 8. Door
- 9. Floor
- 10. Windows
- 11. Roof
- 12. Kachcha
- 13. Pucca
- 14. Bricks
- 15. Cement
- 16. Iron
- 17. Steel
- 18. Kitchen



*****Write true or false

- 1. House keeps us safe from the heat and cold. ---- (True)
- 2. House not keeps safe from wild animals and thieves---(false)
- 3. Roof covers the top of a House--- (True)
- 4. A Kachcha house made of bricks, cement and iron.----(False)
- 5. Pucca house will find in towns.---- (True)
- 6. We rest and sleep in the bedroom. ---- (True)


*Answer the following question

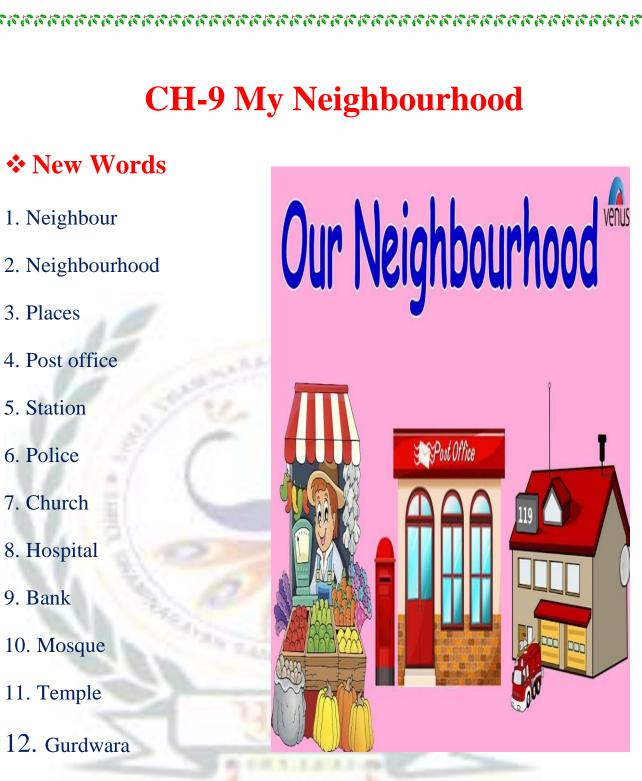
- 1. What do we use to make a Kachcha house?
- A. Mud, Wood and straw.

- 2. What do we use to make Pucca house. ?
- A. Bricks, cement ,Iron, Steel and wood.
- 3. Where do we cook food?
- A. We cook food in the kitchen.
- 4. What is the home?
- A. A house is the home when the family lives in it.

Activity : - Draw the picture of Kachcha and Pucca house.







Fill in the blanks:-

Bank, park, Hospital, neighbourhood, police station

- 1. The places near to house made our <u>neighbourhood.</u>
- 2. <u>Bank</u> is the safe place to keep our money.

3. Police men work in police station.

- 4. Me and all friends will play in the <u>park</u>.
- 5. Hospital is also a neighbourhood.

Answer the following question: -

- 1. Write any three places in your neighbourhood.
- A. a) Temple b) Bank c)Shop
- 2. Who are neighbors.

A. Families and persons who lives near our house are called as neighbours.

Activity:Draw/paste the picture of your neighbourhood.

