# •ना International Scho aminaravan Gurukul. Zundal

Lesson 5 The Fundamental Unit Of Life

Ans of questions from (Page No. 59)

#### 1. Who discovered cells, and how?

Ans. In 1665, an English scientist named Robert Hooke discovered cells. He examined a thin slice of cork under a self-designed microscope and observed that the cork resembled the structure of a honey comb. Hooke named these tiny compartments as cells'.

#### 2. Why is the cell called the structural and functional unit of life ?

**Ans.** All living organisms are made up of cells so cell is the basic building unit of a living organism and all the activities performed by a living organism are sum total of Y activities performed by its cells hence cell is called the structural and functional unit of lif

#### (Page No.61)

A

1. How do substances like CO<sub>2</sub> and water move in and out of the cell? Discuss.

Ans. The exchange of gases ( $CO_2$  and  $O_2$ ) between cells takes place by diffusion process.

Diffusion is defined as movement of a substance from a region of higher concentration t Volume concentration.  $CO_2$  is formed inside cell due to respiration and it accumulates in the cell so its concentration is high in the cell as compared to the surroundings. On the other hand O<sub>2</sub> is utilized inside cell during respiration and therefore its concentration  $\overrightarrow{}$  decreases inside the cell while remains comparatively high in the surroundings. a result  $CO_2$  diffuses out and  $O_2$  diffuses into the cell.

#### 2. Why is the plasma membrane called a selectively permeable membrane?

Ans. Plasma membrane is a highly specific structure. It is made up of lipids and proteins

which selectively allows the entry of substances into cell and exit of some other substances from the cell i.e. selectively permeable.

#### (Page No.63)

1. Fill in the gaps in the following table illustrating differences between prokaryotic and eukaryotic cells.

Prokaryotic Cell	Eukaryotic Cell
1. Size: generally small ( 1-10 μm) 1 μm = 10-6 m	1. Size : generally large ( 5-100 μm)
2. Nuclear region: and known as	2. Nuclear region: well defined and surrounded by a nuclear membrane
3. Chromosome: single	3. More than one chromosome
4. Membrane-bound cell organelles Absent.	4

9

7

#### (Page No.65)

1. Can you name the two organelles we have studied that contain their own genetic material?

Ans. Chloroplasts and Mitochondria.

8

If the organisation of a cell is destroyed due to some physical or chemical influence what will happen?

**Ans.** If the organisation of a cell is destroyed due to some physical or chemical influence then such cell would not survive any more as all components of that cell are digested up by its lysosomes 3. Why are lysosomes known as suicide bags?

Ans. Lysosomes are cell organelles filled with hydrolytic(digestive) enzymes. When a cell is damaged, its lysosomes may burst out and its enzymes digest up its own cell. Due to this, we can say that lysosomes are suicide bags.

4. Where are proteins synthesized inside the cell?

# Make a comparison and write down ways in which plant cells are different from animal cells.

#### Ans.

cell.

S

9

8

8

Plant cell	Animal cell
1. cell wall is present.	1. cell wall is absent.
2. Plastids are present.	2. Plastids are absent.
3. They have dictyosomes instead of golgi body.	3. They have golgi apparatus.
4. centrosomes and centrioles are absent.	4. centrosomes and centrioles are present.
5. Vacuoles are larger in size.	5. vacuoles are smaller in size.
6. Daughter cells separate from each other due to formation of cell plate.	6. Daughter cells separate from each other due to contrition or furrow formation.

#### How is a prokaryotic cell different from a eukaryotic cell?

Ans. Ribosomes are the sites for protein synthesis inside the

#### Ans.

Prokaryotic cell	Eukaryotic cell
1. Nuclear region is not surrounded by a nuclear membrane.	1. A double layered nuclear envelope is present around the nuclear region.
2. Nucleolus is absent.	2. nucleolus is present.
3. Only one chromosome.	3. more than one chromosomes are present.
4. membrane bound cell organelles are absent.	4. membrane bound cell organelles are present.

#### 3. What would happen if the plasma membrane ruptures or breaks down?

Ans. The rupture or break down of cell's plasma membrane indicates that cell is damaged and in such condition the lysosomes of the damaged cells may burst and the digestive enzymes present inside those lysosomes would digest their own cell. This will result into death of the cell.

# 4. What would happen to the life of a cell if there was no Golgi apparatus?

**Ans.** The functions of golgi apparatus includes storage, modification and packaging of products in the vesicles. If there was no golgi apparatus for a cell then all sort of storage, modification, packaging and dispatch of materials within and outside the cell would be impossible.

#### 5. Which organelle is known as the powerhouse of the cell? Why?

**Ans.** It is Mitochondria of the cell also known as the power house of the cell because it synthesizes energy in the form of ATP molecules during respiration which is vital for various life activities.

#### 6. Where do the lipids and proteins constituting the cell membrane get

#### synthesised?

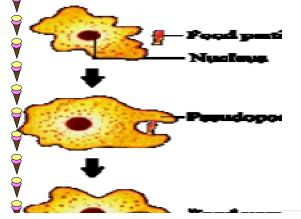
Ans. The endoplasmic reticulum is of two types:

th endoplasmic reticulum (SER): It is responsible for the synthesis of lipids constituting cell membrane.

*i*) Rough endoplasmic reticulum (RER) : It bears the ribosomes and is therefore responsible for the synthesis of proteins constituting cell membrane.

#### 7. How does an Amoeba obtain its food?

Ans. Amoeba feeds on microorganisms (like planktons) which float on water. It develops false feet or pseudopodia to surround the food. It captures the food within a sac like structure called the food vacuole inside which digestion of food takes place.



#### 8. What is osmosis?

9

Ans. Osmosis is the movement of water(solvent) from a region of high water concentration through a semipermeable membrane to a region of low concentration of water. It can take place only in liquid medium and not in solid or gases. Example is absorption of water from soil by plant roots.

#### 9. Carry out the following osmosis experiment:

Take four peeled potato halves and scoops each one out to make potato cups. One of

0

these potato cups should be made from a boiled potato. Put each potato cup in a trough containing water. Now,

- (a) Keep cup A empty
- (b) Put one teaspoon sugar in
  - cup B
- (c) Put one teaspoon salt in cup C
- (d) Put one teaspoon sugar in
  - the boiled potato cup D.

Keep these for two hours. Then observe the four potato cups and answer the following: (i) Explain why water gathers in the hollowed portion of B and C.(ii) Why is potato A necessary for this experiment?

(iii) Explain why water does not gather in the hollowed out portions of A and D.

**Ans.** i) When we put one teaspoon sugar in cup B and one teaspoon salt in cup C, the hypertonic solution is formed inside so through osmosis, water from outside enters inside and collects in the hollowed portion of cups B & C.

ii) Potato A is necessary to observe osmosis.

iii) In hollowed out portion of A & D there is no solution (liquid medium) present therefore osmosis cannot take place and as a result water does not gather.

## **Extra Short Answer Questions**

#### 30. Why are lysosomes known as 'suicide-bags' of a cell?

Ans. Lysosomes are known as 'suicide-bags' because when cell gets damaged during the disturbance in cellular metabolism, lysosomes may burst and the digestive enzymes thus released digest their own cell.

31. Do you agree that "A cell is a building unit of an organism". If yes, explain why?

**Ans.** I agree with the statement that "A cell is a building block of an organism". This is true because all living beings are made up of cells and cell is the smallest independent

unit of living beings.

#### 32. Why does the skin of your finger shrink when you wash clothes for a long time?

Ans.Soap solution is very concentrated - Hypertonic solution, so water moves out of your finger cells by osmosis.

#### 33. Why is endocytosis found in animals only?

Ans.Cell wall is absent in animals. Due to this, movement of substances inside the cells is easier in animals than in plants. Due to this, endocytosis is found in animals only.

## 4. A person takes concentrated solution of salt, after sometime, he starts vomiting. What is the phenomenon responsible for such situation? Explain.

Ans.Swallowing a concentration solution of salt results in exosmosis from cells of the alimentary canal. Due to this, dehydration occurs in the person. As a result, the person vomiting.

35. Name any cell organelle which is non membranous.

Ans.Ribosome

36. We eat food composed of all the nutrients like carbohydrates, proteins, fats, vitamins, minerals and water. After digestion, these are absorbed in the form of glucose, aminoacids, fatty acids, glycerol etc. What mechanisms are involved in absorption of digested food and water?

Ans.Diffusion and osmosis respectively

37. If you are provided with some vegetables to cook. You generally add salt into the vegetables during cooking process. After adding salt, vegetables release water. What mechanism is responsible for this?

Ans.Exosmosis

38. If cells of onion peel and RBC are separately kept in hypotonic solution, what the following will take place? Explain the reason for your answer.

(a) Both the cells will swell.

(b) RBC will burst easily while cells of onion peel will resist the bursting to some

. (c) a and b both are correct.

9

7

d) RBC and onion peel cells will behave similarly.

# **39.** Bacteria do not have chloroplast but some bacteria are photoautorophic in and perform photosynthesis. Which part of bacterial cell performs this?

**Ans.**Small vesicles which are associated with plasma membrane are present in such bacteria. These vesicles contain pigments which can trap solar energy to produce food.

#### 40. Match the following A and B

Column A	Column B
(a) Smooth endoplasmic reticulum	(i) Amoeba
(b) Lysosome	(ii) Nucleus
(c) Nucleoid	(iii) Bacteria
(d) Food vacuoles	(iv) Detoxification
(e) Chromatin material and nucleolus	(v) Suicidal bag

**Ans.**a—(iv); b—(v); c—(iii); d—(i); e—(ii).

# 41. Write the name of different plant parts in which chromoplast, chloroplast and leucoplast are present.

Ans.Flower and Fruit—

Chromoplast

Leaves of the

plant-Chloroplast Root of the

plant-Leucoplast

		¥
42. Name the organelles which show	w the analogy written as under	
(a) Transporting channels of the cell		
Ans. Endoplasmic reticulum		
( <b>b</b> ) Power house of the cell		
Ans. Mitochondria		
(c) Packaging and dispatching unit	of the cell	
Ans. Golgi body		
<b>d</b> )Digestive bag of the cell		
Ans. Lysosome		
(e)Storage sacs of the cell		
Ans. Vacuole		
(f) Kitchen of the cell		
Ans. Chloroplast		
g)Control room of the cell		
Ans. Nucleus		
3. How is a bacterial cell different f	from an onion peel cell?	
ns.		
Bacteria Cell	Onion peel cell	
(i) Cell wall is made peptidoglycan.	(i) Cell wall is made of cellulose.	
(ii) Nucleus is absent	(ii) Nucleus is present.	
(iii) Vacuole is absent	(iii) Vacuole is present.	
(iv) These are prokaryotes.	(iv) These are eukaryotes.	
	dioxide $(CO_2)$ and water $(H_2O)$ move in and out	
the cell?		

Ý

Ans.Carbon dioxide moves through diffusion, while water moves through osmosis.

#### 45. How does amoeba obtain its food?

**ns.**Amoeba makes pseudopodia to surround a food particle. It then ingest the food carticles; along with a drop of water and then forms food vacuole. This process of obtaining od by Amoeba is called endocytosis.

6. Name the two organelles in a plant cell that contain their own genetic material and ribosomes.

**Ins.** Mitochondria and plastids

#### **7**. Why are lysosomes also known as "scavengers of the cells"?

**ns.**Lysosomes contain enzymes which are used for destroying worn out parts of the cell. Lysosomes also destroys waste materials. Due to this, lysosomes are also known as cavengers of the cells'.

Ans.Nucleus

#### 49. Which kind of plastid is more common in

(a) roots of the plant

Ans. Leucoplast

(b) leaves of the plant

Ans. Chloroplast

#### 🕏) flowers and fruits

**ens.** Chromoplast

## **3**0. Why do plant cells possess large sized vacuole?

**The set of the set of** 

# How are chromatin chromatid and chromosomes related to each other?

# 1. How are chromatin, chromatid and chromosomes related to each other?

**ns.**Chromosomes are made up of chromatids and chromatids are made up of chromatin.

# 2. What are the consequences of the following conditions?

(A) A cell containing higher water concentration than the surrounding medium

**ns.** Exosmosis

(a) A cell having low water concentration than the surrounding medium.

**Ans.** Endosmosis

 $\vec{\mathbf{k}}$ ) A cell having equal water concentration to its surrounding medium.

**ns.** No effect

# Lesson 5 The fundamental unit of life

## **Q**1 Who discovered cell, and how?

Ans: Robert Hooke discovered cells in 1665 while examining  $\mathbf{a}$  thin slice of cork through  $\mathbf{a}$  self-designed microscope. He saw that the cork resembled the structure of a honey comb consisting of many little compartments. Those small boxes are called cells.

## $\mathbf{Z}_2$ Why is the cell called the structural and functional unit of life?

Ans A cell is capable of carrying out all necessary activities of life independently. So, they are called functional or basic unit of life.

3 How do substances like CO<sub>2</sub> and water move in and out of the cell? Ans: CO2 moves by diffusion and H20 move by osmosis through cell membrane.

Why is the plasma membrane called a selectively permeable membrane?
Ans : It is so called selectively permeable membrane because it allows
only the entry and exit of some substances, not all.

5 Can you name the two organelles we have studied that contain their own genetic material?

Ans: The two organelles which have their own genetic material are:

- 1. Mitochondria
- 2 Plastids

If the organization of a cell is destroyed due to some physical or chemical influence ,what will happen?

Ans :	The cell will not be able to revive and lysosomes will digest it.
Whv	are lysosomes known as suicide bags?
-	When the cell gets damaged, lysosomes may burst, and the
-	mes digest their own cell. Therefore lysosomes are known as
suic	de bags.
Whe	re are proteins synthesised inside the cell?
	The proteins are synthesised in the ribosomes that are known as
prot	eins factories
Write	e the difference between plants and animals cells.
	erence between prokaryotic and eukaryotic cell
\//h·	at would happen if plasma membrane ruptures or breaks ?
	If plasma membrane ruptures or breaks down then molecules or some
	tances will move freely in and out
	at would happen to the life of a cell if there were no Golgi apparatus?
	gi apparatus has a function of storage, modification and packing of ducts in vesicles. If there were no Coldi bodies packaging and
-	ducts in vesicles .If there were no Golgi bodies packaging and batching of materials synthesised by the cell will be stocked.
ucs	Satering of materials synthesised by the cen win be stocked.
	ch organelle is known as the power house of the cell? Why?
	Mitochondria is known as the powerhouse of the cell because it
relea	ses energy required for different activities of life
214 \	Vhere do the lipids and proteins constituting the cell membrane get
	thesised ?
Ans:	Lipids and proteins are synthesised in ER
015	How does an Amoeba obtain its food ?
	: Amoeba takes its food by the cell membrane which forms the food
vacu	ole
	Amoeba Pseudopodia Food Vacuole
	NE NOI (VM
	W. The Mar
	Endocytosis in Amoeba

Ans : Osmosis is the processes of movements of water molecule from a region of higher concentration through a semi permeable membrane to the lower concentration

**Multiple Choice Questions** 

# **V**. Which of the following can be made into crystal?

a) A Bacterium

b) An Amoeba

c) A Virus

9

(d) A Sperm

**Ans.(c)** A Virus

**Explanation:** Virus does not have a cell; like other options. Virus is composed of nuclear naterial enclosed in a protein coat. Due to this, it can be into crystal.

Ý

7

8

7

8

9

8

9

## **2**. A cell will swell up if

a) The concentration of water molecules in the cell is higher than the concentration of water noise of the concentration of water noise of the cell is higher than the concentration of water noise of the cell is higher than the concentration of the cell is higher than the cell is higher the cell is higher the cell

(b) The concentration of water molecules in surrounding medium is higher than water

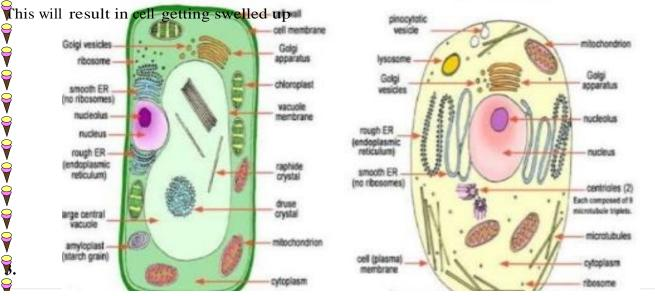
nolecules concentration in the cell

 $\overrightarrow{\mathbf{v}}$ ) The concentration of water molecules is same in the cell and in the surrounding medium  $\overrightarrow{\mathbf{v}}$ 

d) Concentration of water molecules does not matter

**Ans.(b)**The concentration of water molecules in surrounding medium is higher than the concentration of water molecule in the cell

**Explanation:** If concentration of water molecules in surrounding medium is higher than water molecules concentration in the cell, it will result in movement of water into the cell.



¥		<b>ə ə ə</b>	<b>\</b>	¥	V	¥	V	V	¥	<b>V</b>	V	V	V	V	V	V	V	¥	¥	¥	¥	¥	¥	¥
	hromos	somes ar	e made	e up	of																			
¥	DNIA																							
<b>∀</b> 1, ⊖	DNA																							
Ş	proteir	1																						
		d natai																						
	DNA ar	nd protei	11																					
A	RNA																							
7																								
	ns.(c) DI	NA and p	rotein																					
	Which o	of these	option	s are	e no	t a :	fun	icti	on	of R	libo	<b>9</b> 501	nes	?										
	It helps	in manu	facture	e of p	orot	ein	mo	lec	ules	5														
	It helps	s in manı	ufacture	e of o	enz	yme	es																	
	) It help	os in man	ufactur	re of	ho	rmo	nes	5																
	) It help	os in man	ufactur	re of	sta	rch	mo	lec	ules	8														
a	(i) and	(ii)																						
	) (ii) and																							
ľ 3	(II) allu	(111)																						
s,	(iii) and	1 (iv)																						
	(iv) and	d (i)																						
	ns.(c)(iii	) and (iv)	)																					
2	mlanati	on Dibe		0 <b>1</b> 0 <b>1</b>	0.00	<b></b>	hla	fo		oto		· · · · · · ·	had	- E				-		-	ad	of		
1		i <b>on:</b> Ribo lence, opt			_				_		n s	ym	nesi	.S. С	IIZ.	yme	s a		:OIII	pos	eu	01		
	oteni. n	ence, opi	lions (m	1) an	u (I	v) a	lei	nco	5116	сı.														
	Which	of these	is not r	relat	ed	to e	ndo	opl	asn	nic	reti	cul	um	?										
aj	It beha	ves as tra	ansport	cha	nne	el fo	r pi	rote	eins	bet	we	en 1	nucl	leus	an	d cy	/toj	plas	m					
	) It trans	sports ma	aterials	betv	wee	n va	irio	ous	reg	ions	s in	cyt	opla	ısm										
C.	It can b	e the site	of ene	ergy g	gen	erat	ion	1																
																						171	7 /	
3																								

# Which of these is not related to endoplasmic reticulum?

d) It can be the site for some biochemical activities of the cell

**Ans.(c)** It can be the site of energy generation

xplanation: Energy generation is the function of mitochondria.

#### Following are a few definitions of osmosis

#### Read carefully and select the correct definition

(a) Movement of water molecules from a region of higher concentration to a region of lower (c) oncentration through a semipermeable membrane

() Movement of solvent molecules from its higher concentration to lower concentration

c) Movement of solvent molecules from higher concentration to lower concentration of solution through a permeable membrane

(1) Movement of solute molecules from lower concentration to higher concentration of solution through a semipermeable membrane

**a**ns. (a)Movement of water molecules from a region of higher concentration to a region of wer concentration through a semipermeable membrane

#### Plasmolysis in a plant cell is defined as

(a) break down (lysis) of plasma membrane in hypotonic medium

) shrinkage of cytoplasm in hypertonic medium

) shrinkage of nucleoplasm

(d) none of them

**ns.(b)**shrinkage of cytoplasm in hypertonic medium

**Explanation:** When a cell is kept in hypertonic solution, it results in exosmosis. Most of the uid goes out of the cell; resulting in shrinkage of cytoplasm.

Which of the following are covered by a single membrane?

′ ▼	V	V	V	۷	V	V	۶ ۲	V	V	V	V				V	V	V				V	V	V	V	V	V		V
a) M	itoc	hond	lria	ì																								
b) V	acuc	ole																										
z) L	/sos	ome																										
d) P	asti	b																										
ns.	(b) :	and	(c)	Va	cua	ole	an	nd	lys	oso	me																	
xpl	anat	tion:	: Ot	the	r oi	rga	ne	lle	es in	ı th	e c	pti	ons	s ar	e c	lou	ble	– n	nem	bra	ne	stru	ictu	res				
- Fii	nd o	ut th	1e f	fals	se s	sen	tei	nc	es																			
a) G	olgi	appa	arat	tus	is i	invo	olv	ve	d w	ith	the	e fo	rm	ati	on	of	lysc	osor	nes									
) N	ucle	us, n	nito	och	onc	dria	a a	anc	l pl	ast	id l	nav	e D	NA	\; h	en	ce t	hey	are	e ab	le t	o m	ake	e the	eir o	own	l	
truc	tura	l pro	otei	ns																								
) N.	itoc	hond	lria	is is	sai	d to	o b	be 1	the	ро	we	r ho	ous	e o	of tl	ne	cell	as 4	ATP	'is g	gen	erat	ed	in tl	hen	1.		
d) C	ytop	lasm	n is	call	led	l as	pr	rot	op	ası	n																	
ns.	(a)C	olgi	ap	par	rati	us i	is i	nv	olv	ved	wi	th t	he	for	ma	atic	on o	f ly	soso	ome	s							
xpl	anat	tion:	: Go	olgi	ap	pai	rat	tus	s is	inv	olv	ved	in	syr	nth	esi	s an	d s	tora	ge	of c	erta	in I	bior	nol	ecu	les	
nd l	nas r	no ro	ole t	to p	olay	y in	n th	ne	for	ma	tio	n of	f ly	sos	son	ies												
9. F	ind	out 1	the	co	rre	ect	se	ent	en	ce																		
a) E	nzyr	nes p	pacl	ked	l in	ı Ly	yso	osc	ome	es a	re 1	nac	le t	hro	วนย	gh ∃	REF	c (ro	ougl	n en	doj	olas	mic	ret	ticu	lun	1)	
) R	ougl	nend	lop	lasr	mic	c re	etic	cul	um	ar	nd s	smo	ootl	n e	ndo	opla	asm	ic 1	etic	culu	m	proc	duce	e lij	oid	and	l	
rote	in r	espe	ctiv	vely	y																							
<b>&gt;)</b> E	ndop	olasn	nic	reti	icu	lun	n i	is r	ela	ted	l w	ith	the	de	estr	uc	ion	of	pla	sma	ı me	emt	orar	ne				
d) N	ucle	oid i	s pi	rese	ent	t in	sid	de	the	nu	cle	opl	ası	n o	of e	uka	aryo	otic	nu	cleu	IS							
<u>.</u>	( <b>a</b> )E	nzyn	nes	s pa	cke	ed i	in 1	Ly	/SOS	son	nes	are	m	ade	e th	rou	ıgh	RE	R (r	oug	gh e	ndo	pla	smi	c re	etic	uluı	m)
																											191	9 /
V																												

 **EXPlanation:** RES has ribosomes on the surface and ribosomes are responsible for protein ynthesis and thus for enzymes synthesis as well. Hence, option 'a' is correct and option 'b' is incorrect. ER has no role to play in destruction of plasma membrane. The undefined nuclear region in prokaryotes is called nucleoid.

1. Which cell organelle plays a crucial role in detoxifying many poisons and drugs in a

) Golgi apparatus

(b) Lysosomes

Smooth endoplasmic reticulum

) Vacuoles

УУ

Ans.(c)Smooth endoplasmic reticulum

**Explanation:** In the liver cells of vertebrate, SER plays an important role in detoxifying many poisons and drugs.

2. The proteins and lipids, essential for building the cell membrane, are manufactured

(a) rough endoplasmic reticulum

(b) golgi apparatus

) plasma membrane

) mitochondria

**x**ns.(a)rough endoplasmic reticulum

**Explanation:** Endoplasmic reticulum synthesise both lipids and proteins. However, RER nainly synthesise proteins and SER mainly synthesise lipids.

3. The undefined nuclear region of prokaryotes are also known as

a) nucleus

# 9 V $\frac{1}{2}$ ) nucleolus c) nucleic acid ) nucleoid ns.(d)nucleoid 4. The cell organelle involved in forming complex sugars from simple sugars are (i) endoplasmic reticulum ) ribosomes c) plastids d) golgi apparatus ns.(d)golgi apparatus **Explanation:** Golgi apparatus is involved in repackaging of many biomolecules. **5**. Which out of the following is not a function of vacuole? () Storage (b) Providing turgidity and rigidity to the cell (c) Waste excretion () Locomotion **ns.(d)**Locomotion **Explanation:** Locomotion is carried out by specialized structures which are outside the cell But vacuoles are inside the cell. 6. Amoeba acquires its food through a process, termed a) exocytosis (b) endocytosis 2121 /

# 

(s) plasmolysis

(d) exocytosis and endocytosis both

**ns.(b)**endocytosis

**Explanation:** The Term endocytosis is composed of two term, i.e. 'endo' means towards inside and 'cytosis' means movement related to cell.

#### 7. Cell wall of which one of these is not made up of cellulose?

- ) Bacteria
- ) Hydrilla
- c) Mango tree
- d) Cactus
- **ns.(a)**Bacteria

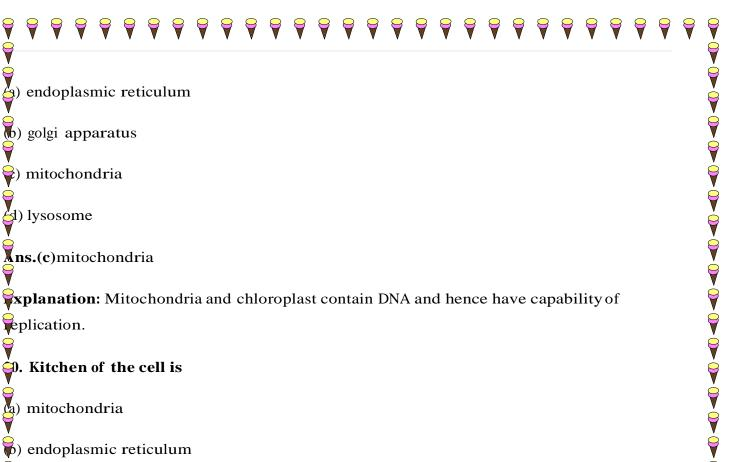
**Explanation:** Other options show plants in which cell wall is made of cellulose. But cell wall of bacteria is made of peptidoglycan.

#### 8. Silver nitrate solution is used to study

- ) endoplasmic reticulum
- ) golgi apparatus
- (c) nucleus
- ) mitochondria
- ns.(b)golgi apparatus

**Explanation:** Camillo Golgi carried out 'black reaction' which involved use of silver nitrate. This helped him in staining individual nerve and cell structures.

9. Organelle other than nucleus, containing DNA is



) chloroplast

d) golgi apparatus

**ns.(c)**chloroplast

**Explanation:** Food is produced in plants inside chloroplasts. Hence, chloroplast is called the fitchen of the cell.

1. Lipid molecules in the cell are sythesized by

(a) smooth endoplasmic reticulum

) rough endoplasmic reticulum

s) golgi apparatus

(d) plastids

**ns.(a)**smooth endoplasmic reticulum

2. Cell arises from pre-existing cell was stated by

(a) Haeckel

(b) Virchow

(c) Hooke

(d) Schleiden

Ans. (b) Virchow

**Explanation:** This postulation of Virchow made an addition to the earlier cell theory.

#### 23. Cell theory

#### was given by

(a) Schleiden

and Schwann

- (b) Virchow
- (c) Hooke

(d) Haeckel

Ans.(a)Schleiden and Schwann

**Explanation:** They were the first to propose the cell theory which stated that all plants and animals are made up of cell and cell is the basic unit of life.

#### 24. The only cell organelle seen in prokaryotic cell is

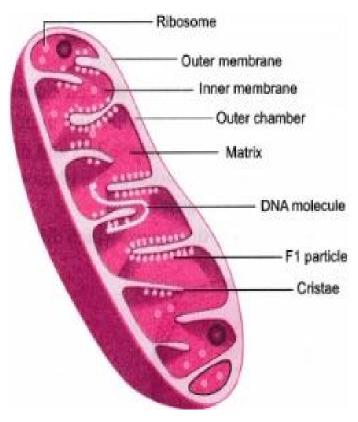
- (a) mitochondria
- (b) ribosomes
- (c) plastids

(a) Haeckel lysosomes

Ans.(b)ribosomes

Explanation: Other cell organelles are absent in prokaryotic cells.

# Q.25Draw diagram of mitochondria and label it



26sssssssss. Select the odd one out

(a) The movement of water across a semipermeable membrane is affected by the amount of substances dissolved in it.

(b) Membranes are made of organic molecules like proteins and lipids

(a) Haeckel

(c) Molecules soluble in organic solvents can easily pass through

the membrane. (d) Plasma membranes contain chitin sugar in

plants

Ans.(d)Plasma membranes contain chitin sugar in plants

Explanation: This is a wrong statement, while others are correct.

